

# D-1 Study Guide

#### HORSE MANAGEMENT EXPECTATIONS

The candidate is a beginning-level horse manager, willing to learn the simple routine necessary for safe handling of quiet, well-trained horses. His or her knowledge will vary widely depending on age, educational level, and experience.

The use of the 2012 USPC D Manual of Horsemanship, 2nd Edition is required in order to complete this study guide.

### TURNOUT/TACK

Refer to Standards of Proficiency for detail on attire for certifications.

Step-by-step description for grooming:	ntn assistance ij needed.
1.	6.
2.	7.
3.	8.

Tack up and untack mount, with assistance.

Describe the steps you do to tack up your horse:

1.

4.

5.

2.



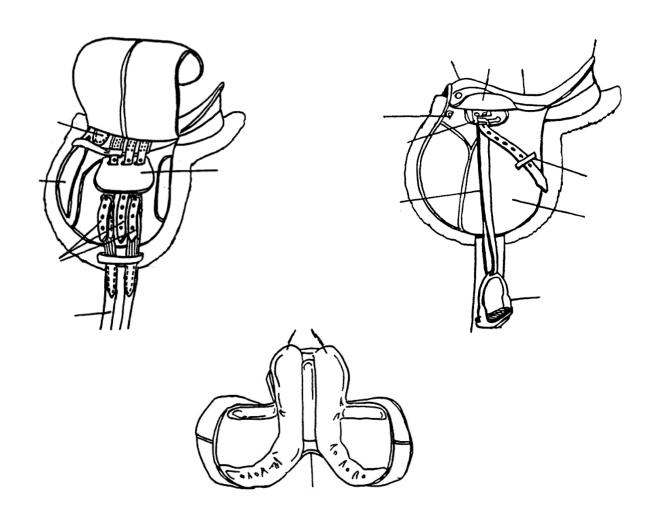
9.

10.


3.	
4.	
5.	
Describe the steps to untack your horse:	
1.	
2.	
3.	
4.	
5.	
CONDITIONING	
<ul> <li>Give 1 reason for cooling out mount after exercise. D Manual 177-178</li> <li>Describe how you might cool out your mount after you ride:</li> <li>1.</li> <li>2.</li> <li>3.</li> </ul>	

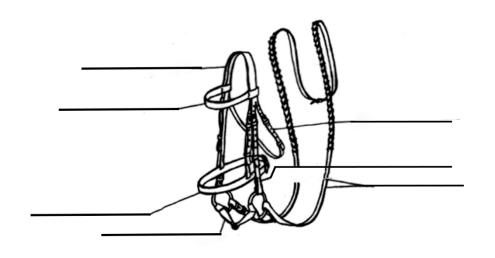
#### **NUTRITION**

	NUTRITION
	<ul> <li>Demonstrate how to feed a treat to a pony. D Manual 202</li> <li>Explain how to feed a treat safely:</li> <li>1.</li> </ul>
	<ul> <li>Give 1 example of a succulent. D Manual 201</li> <li>Name a few succulents that horses like to eat:</li> <li>1.</li> <li>2.</li> </ul>
	<ul> <li>Discuss why and how often water should be available. D Manual 201 &amp; 203</li> <li>Explain why horses/ponies need water available all times?</li> <li>1.</li> <li>2.</li> </ul>
	STABLE MANAGEMENT
1. 2.	Know 2 reasons for cleaning tack. D Manual 268-269  Ny should you clean your tack?
<ol> <li>4.</li> </ol>	
•	Name 6 saddle parts and 4 bridle parts.  Write the parts of the saddles and bridles below:



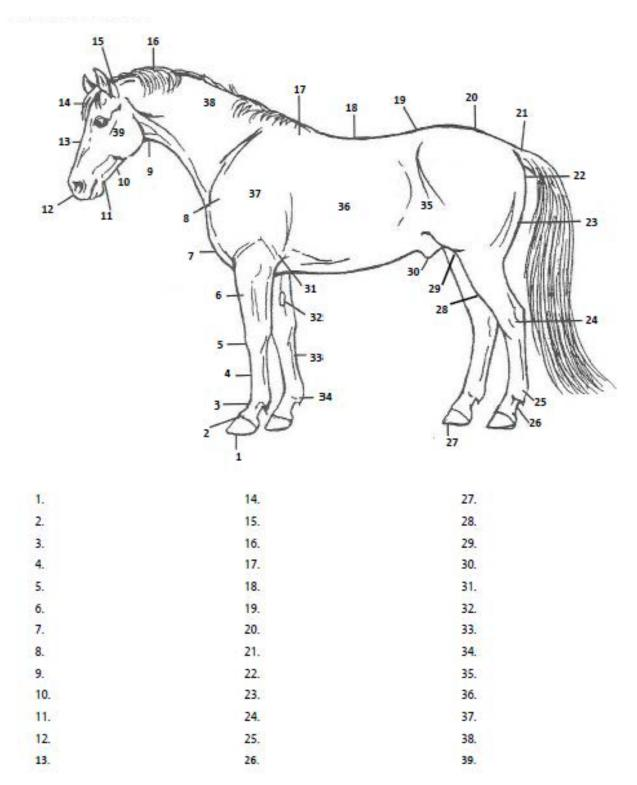






## **BREEDS, PONY PARTS, COLORS**

• Name any 10 parts of the mount (such as mane, tail, leg, eye, etc.). D Manual 246



How many parts can you name?

Know color and breed of own mount.  What is the breed of your horse?									
What color is your horse?									
TRAVEL SAFETY									
<ul> <li>Name 2 basic rules of safe and courteous riding in an enclosed area or ring. D Manual 127- 128</li> </ul>									
<ul><li>What should you pay attention to when riding in an arena with others?</li><li>1.</li></ul>									
2.									
3.									
RECORD BOOK									
<ul> <li>Bring a completed USPC D-1 stall card for own mount and explain why it is important. D Manual 196-197</li> </ul>									
What information needs to be on a stall card and why?  1.									
2.									
3.									
4.									
Fill out a stall card for your horse on the next page:									

D-1 Stall Card	Mount's Information
Club or Riding Center:	Pony or Horse's Name:
	Age: Sex: Height:
Membel Name:	Vital Signs (optional for D-1 test):
Emergency Contact Information	Temp: Pulse: Resp:
Parent/Guardian/*Chaperone:	
Name of contact:	Alloration:
Phone Number:	Alleigies.
Adult Member Phone Number:	
Veterinarian:	List any medications:
Phone Number:	
Farrier:	Picture or Physical Description of Mount
Phone Number:	
*If using this stall card for a rally please add:	
* Rider Name(s):	
*Certification(s):	
*Competitor Number(s):	
(If there is more than one rider using this mount list all names, competitor numbers, and certification levels.)	

1	Н	П	R	1	١	I.	7	Γ	Н	C	1	٧.	R	2	R	1	R	, '	V	7	R	7	Γ	F	1	5	ľ	N	L	4	I	5,	V	K	1	V	(	)	V	V	1	.1	R	Γ	)	G	1	R
			10		ъ.	ы				 •		ъ.	ш	A I	12	- 0	ъ.		v		Ľ.		ш	Ľ		•		11	17	_	u	•		u	ч	w	•	,	w	w		71	10	н.	_	w	4 .	10

HEALTH CARE & VETERINARY KNOWLEDGE
<ul> <li>Discuss what a veterinarian is. D Manual 222-225</li> <li>How does a veterinarian help a horse or pony stay healthy?</li> </ul>
• Give 1 reason to call the veterinarian. D Manual 224-225  Can you name your veterinarian you use for your mount?
LAND CONSERVATION
<ul> <li>Verbally list 2 different places in your area where horse activities take place. Include where you have your Pony Club mounted meetings.</li> <li>List places you know where there are horse activities in your area (Pony Club meetings, Rodeos, Racing, Trail riding)</li> <li>1.</li> </ul>
2.
3.
4.

•			-		_
	Æ	л			
		-		1 1	

• Approach mount safely, put on halter. D Manual 148

• Tell whether your mount wears shoes or not.

• Demonstrate walk-halt-walk transitions and turning in the correct direction, which is away from you. D Manual 152
What side of the horse should you be on when leading?
Where should your hands be?
How should you hold the lead rope?
Tiow should you hold the ledd tope:
How do you turn your horse?
FOOT & SHOEING
• Give 1 reason to pick out hooves. D Manual 214-215  1.
1.
2.
3.

### **RIDER SAFETY**

•	Name 3 pieces of clothing or equipment that you should wear for your safety when you ride. D Manual 298-303
Na	me some safe clothing:
1.	
2.	
_	
3.	
Na	me some safe equipment:
1.	inte some sare equipment.
2.	
3.	
	FOUNE CROPTS
	EQUINE SPORTS
•	Name 2 disciplines listed on the USPC website. www.ponyclub.org
W	hat other USPC disciplines would you like to try or learn more about?
1.	, , , , , , , , , , , , , , , , , , ,
2.	
_	
3.	